# Unforgettable Puzzler PUZZLES PUZZLES

### Hello!

We're delighted to bring you this very special puzzle book, designed to stimulate your mind and memory... and bring lots of fun too of course! Unforgettable Puzzles & Pastimes is packed with activities you'll enjoy, from wordsearches and picture puzzles, to crosswords, games and lots of nostalgia.

And don't worry if your memory isn't what it used to be... you'll still find plenty to keep you busy and entertained.

All the activities have been carefully selected and graded so you can pick and choose how tricky – or simple – you want them to be.

So pick up a pencil or pen, sit down and get stuck in.

Happy puzzling!

The Unforgettable team

# LEVEL 1

Keeping your mind as active as possible is best done with a variety of challenges. The puzzles and activities in this section exercise memory, hand-eye co-ordination, use of language, simple arithmetic, spatial awareness and attention. Even if you're a big fan of word puzzles, try the visual and maths puzzles for a full and fun mental workout.



Answers to the Level 1 puzzles begin on page 138.

# **CROSSWORD**


### **ACROSS**


- **1** Attractive (6)
- 4 Opposite of 'closed' (4)
- 8 First digit on the hand (5)
- **9** Spooky (5)
- 10 Small mandarin-like orange (9)
- 13 Follower of a sports team (9)
- 15 Ship's load of goods (5)
- 16 Topic, subject (5)
- **18** \_\_\_\_ Fools and Horses, TV sitcom (4)
- 19 Rocking crib (6)

### **DOWN**

- 1 Vegetable used for mash (6)
- 2 Ostrich-like Australian bird (3)
- **3** Cutlery item used as a measure in recipes (10)
- **5** Faultless, ideal (7)
- 6 Children in \_\_\_\_\_, BBC charity (4)
- **7** 'Chopper' aircraft (10)
- 11 Nasal breathing passage (7)
- **12** Country whose capital is Athens (6)
- 14 Reflected sound (4)
- **17** Final part (3)

### See 1 Down







You'll find a simpler version of this puzzle on page 76.

# WORDSEARCH

Can you find the listed classic films in the wordsearch grid? The titles can read backwards or forwards, and will be found in straight lines, horizontally, vertically or diagonally.

ALFIE
CITIZEN KANE
DUCK SOUP
EASTER PARADE
HIGH NOON
KEY LARGO
KING KONG
MOBY-DICK
PILLOW TALK
PSYCHO
RIO BRAVO
SOME LIKE IT HOT
SOUTH PACIFIC
THE KID

You'll find a simpler version of this puzzle on page 52.

**TOP HAT** 

**TRUE GRIT** 







# **MENTAL MATHS**

Set off from the Start number, then follow the calculations step by step to work out the Total on the right.

START	+14	÷9	х6	-6	HALVE IT	х3	+18	TOTAL
67								

START	TREBLE IT	÷7	+15	<b>x4</b>	-9	÷3	-7	TOTAL
14								

START	TIMES ITSELF	-8	+16	÷12	+17	DOUBLE IT	-18	TOTAL
8								

You'll find a simpler version of this puzzle on page 59.



# **JIGWORD**

Can you fit all the listed things to do with the 1960s into the grid, like a word jigsaw?

3 letters Kes Mod Ono 4 letters Biba Bond Dion Lulu Mini 5 letters Dalek Kinks Z Cars	8 letters Boutique Tom Jones  9 letters Andy Pandy King's Road  10 letters Cavern Club Cilla Black Sandie Shaw  11 letters Beehive hair Psychedelia	
6 letters Hippie <del>Twiggy</del>	<b>12 letters</b> Cliff Richard Harold Wilson	

7 letters Beatles Profumo

You'll find a simpler version of this puzzle on page 56.






# **MEMORY GAME**

This puzzle is based on the old memory game called Pelmanism, or Pairs.

The picture contains six pairs of identical flowers. Study the picture until you think you've memorised the position of all the flowers, then turn the page.



# **FILM FUN**


Study this
Marx Brothers
film poster
for a minute,
then turn the
page to see
if you can
answer the
questions.



# **MEMORY GAME**

Before trying this puzzle, study the picture on the previous page.

We've removed six of the flowers that were on the picture on the previous page. Can you remember which type of flower goes in each of the blank spaces?



You'll find a simpler version of this puzzle on page 57.

# **FILM FUN**

After studying the film picture on the previous page, can you answer these questions from memory?


- 1 What is the title of the film?
- **2** Are the letters of MARX in red or blue type?
- **3** How many characters in the picture have black hair?
- **4** Which studio produced the film?
- **5** What colour is the hat?

# FILM FACT The film was banned in Italy by wartime dictator Mussolini, who thought it was satirising him.

You'll find a simpler version of this puzzle on page 57.

# JOIN THE DOTS

Join the dots in numerical order until you reach the star to reveal the hidden picture.



You'll find a simpler version of this puzzle on page 77.

# BINGO

Only one of these three bingo cards is a winner. By marking on the cards any numbers that are already in the tray, can you tell which card will be completed by the ball coming out of the cage?




G

9

20

30





You'll find a simpler version of this puzzle on page 69.

Activity Level 1

# MAKE AND BAKE

Enjoy this quick and easy recipe to make the classic Spotted Dick.

## **Ingredients**

95g/3.5oz of self-raising flour 90g/3oz of butter 75g/2.5oz of sultanas 60g/2oz of currants 60g/2oz of fresh breadcrumbs 4 tablespoons of caster sugar half a teaspoon of mixed spice pinch of salt 125ml of milk

### **Equipment**

Mixing bowl Pudding bowl Large saucepan Kitchen foil



### **Method**

Add the self-raising flour, breadcrumbs, caster sugar, salt, mixed spice, sultanas, currants and butter to a mixing bowl and mix together well.

Add the milk and combine to form a soft dough.

Place the mixture into a buttered pudding bowl of about one litre capacity then cover with foil.

Bring a large saucepan of water to the boil then place a saucer in upside down to keep the pudding bowl off the bottom of the pan.

Lower the pudding in and leave it to boil for two hours, adding additional water as it evaporates.

When cooked, remove the pudding bowl from the water, turn the spotted dick pudding upside down onto a plate and serve with custard.

# **NUMBERFIT**

Can you fit all the listed numbers into the grid, like a jigsaw?

3 digits		
266		
374		
475		
723		
4 digits		
3973		
7155		4
8281		
E digits		6
5 digits 32406		
39391		
43213		7
64657		
87084		
97734		
6 digits		
466883		
759636		
837423		
Q digits	9 digits	
8 digits 31493943	242826905	
38944166	308792682	
47298463	362742505	
67019335	714587486	
69598777	787166989	
03330777		

809582238

# SPOT THE DIFFERENCES

There are **eight**differences
between these
two pictures. Can
you spot them all?





You'll find a simpler version of this puzzle on page 53.

# **PIECEWORD**

With the help of the Across clues only, see if you can fit the jigsaw pieces into the empty grid to form a complete, symmetrical crossword. The answers to clues separated by a • symbol will appear in the same row of the grid and in the order that their clues appear.

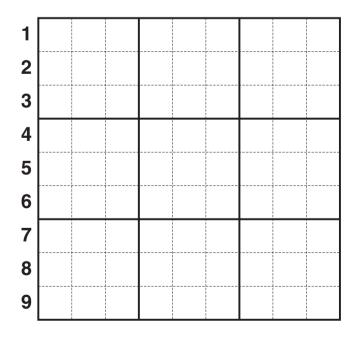
### **ACROSS**

- 1 Elephant's ivory tooth Slang name for 'potato'
- **3** Black playing-card Film celebrity
- 4 Juicy fruit with a downy skin
- 6 Electricity measuring device
- 7 Tidy, shipshape Thin thread of metal
- 9 Writer of verse Garment worn under a shirt





You'll find a simpler version of this puzzle on page 70.



# COLOURING



# WORDSEARCH

Can you find the listed cakes in the wordsearch grid? The words can read backwards or forwards, and will be found in straight lines, horizontally, vertically or diagonally.

**BATTENBERG BROWNIE CHELSEA BUN** CUPCAKE **DOUGHNUT DUNDEE CAKE GATEAU MADEIRA CAKE MINCE PIE MUFFIN PARKIN SCONE SPONGE CAKE SWISS ROLL** 

**VANILLA SLICE** 

**YULE LOG** 

V F D 0 U G Н Ν U Т R В Н R Τ M Α U 0 Н R Α F Н Α S Ε F R Ε Т D 1 UL Т Κ Ε S 0 MAMLA S Ν Т R CGU В Ε R Ν Ν S LPE Υ O 0 ORUWD C G A N C S Ε W S M 0 R K S Ε KAC Ε F D Ε ONG AKE Р





# **IDENTITY PARADE**

If the witness statements below are correct, can you work out which of

the twelve pictured people is being described?

"The person I saw was wearing a hat."

"I know they weren't wearing glasses." "I'm sure the man I saw was clean-shaven."



# **SCENE CHANGE**

The bottom picture shows a street scene a few minutes after the top picture. In that time, ten people from the scene have been into the shops and bought something which they are now carrying or wearing. Can you spot the ten people and their new items?





### Level 1

### Page 8



### Page 9



### Page 10

The first total is 90 **(67**, 81, 9, 54, 48, 24, 72, **90**) The second total is 18 (**14**, 42, 6, 21, 84, 75, 25, **18**) The third total is 28 (8, 64, 56, 72, 6, 23, 46, **28**)

### Page 12

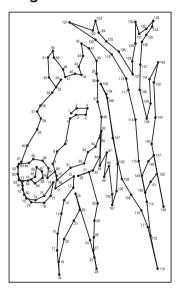
	-															
		С				Т	0	M	J	0	N	Ε	S		Р	
D	Α	L	Ε	K		W							Α		R	
П		I			Н	ı	Р	Р	Τ	Ε			Ν		0	
O N		F		С		G							D		F	
Ν		F		Α		G G Y			В	0	U	Т	Τ	Q	U	E
		R		٧		Υ							Е		M	
Р		I		Ε			В	Е	Α	Т	L	Ε	S		0	
P S Y C		С		R									Н			
Υ		Н		Ν		С		L	L	Α	В	L	Α	С	K	
С		Α		C				U			0		W		1	
Н	Α	R	0	L	D	W		L	S	0	N			0	Ν	0
Е		D		U				U			D		Z C		G S	
D				В			K						С		S	
E D E					В	Ε	Е	Н	I	٧	Е	Н	Α	_	R	
L		M	I	N	Ī		S						R		0	
I		0			В				K	I	N	K	S		Α	
Α	N	D	Υ	P	Α	N	D	Υ							D	

### Pages 13-14

### Film Fun

1 Duck Soup 2 Red type 3 Three 4 Paramount 5 Grey

### Page 15



Page 16 Pink is the winning card.

### Page 18

		3	7	4		3	1	4	9	3	9	4	3
		6		7		8		7		0		6	
2	4	2	8	2	6	9	0	5	]	8		6	
		7		9		4			8	7	0	8	4
7	1	4	5	8	7	4	8	6		9		8	
	•	2		4		1		4	3	2	1	3	
	7	5	9	6	3	6		6		6			6
		0		3		6	9	5	9	8	7	7	7
		5	]		8			7		2			0
	3		7	2	3		9		2		3		1
8	2	8	1		7	8	7	1	6	6	9	8	9
	4		5		4		7		6		3		3
8	0	9	5	8	2	2	3	8		3	9	7	3
	6		•		3		4		•	_	4		5

# Page 19



### Page 20



### Page 22



Page 23

The suspect is picture 8.

### Page 24



